









Inspector® 48 Robust for the inspection of pipes from 75 to 400 mm

Monitor

Reel

30 m

·combi-cable

∙ø 8/4.5 mm

·cable length

quide holder

·5.6" display ·readv for use immediately ·adjustable viewing angle ·SD-USB recording (optional)

SYSTEM

FUNCTIONALIT

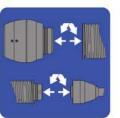
< INSPECTION



90 degree bends from ø75 mm



Holder for guides



Exchangeable head and spring



Streamlined shape for optimum feedthrough

Transmitter 512 Hz

(optional)



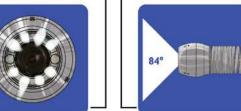
Guides for inspections to a minimum of ø400 mm



Double-sealed to protect electronics after glass breakage



Self levelling (horizon correction)



8 super bright white LEDs



Large viewing angle (84°)

The *Inspector*[®] 48 has a very robust camera head with an extremely high light yield. Your inspections are thus displayed clearly and true to life. The shapes of the head and spring are streamlined, so that the Inspector® 48 can be fed through even easier. The working range is from 75 mm to at least 400 mm!!!

Operation and functionality


Due to the feature known as the selflevelling function, also called horizon correction, the image always remains 'upright' while the camera head is fed through a pipeline. It is therefore always clear whether the camera head has gone to the left or right after going round a bend. The 8 super bright LEDs are controllable, so that the pipe may be fully illuminated. If you choose to have the optional 512 Hz transmitter you are able to trace the camera head from above ground. The camera head and spring may be detached from the combicable very straightforwardly. The Inspector® 48 Junior is supplied with a compact display screen. Which, optionally, can be ordered with SD-USB recording. This allows the system to be put into use quickly. It is also possible to obtain only a video output on the reel so that you can connect your own monitor.



Check the demo movie: www.camtronics.nl/ download/48.wmv







INSPECT[]R®4 48 Junior



Guide 70 for pipes from 110 mm



Guide 142 for pipes from 160 mm



Guide 170 Sledge

for pipes from 200 mm



Inverter from 12V to 230V



USB video adapter digitize images with software

SPECIFICATION

S

Inspector® 48 material diameter (external) length

color CCD camera obiective viewing angle focus glass

light sensitivity waterproof horizon correction transmitter

lighting

Reel

dimensions

material

weight

brake

holder

cable

cable

screen

cable length

temperature (usage) temperature (storage)

diameter of combi-

meter counter on

cable monitorbox

stainless

48 mm 46 mm 450 TV lines f2.5 2.0 (hxv) 84° x 62° fixed

(hardened) 3 mm 8 super bright white LEDs

1 Lux maximum 5 bar automatically 512 Hz in spring

55x27x65 cm

8 kg (30 m cable)

for camera, for

glasfiber/electric

3 m with connector

metal galv.,

aluminium

aiustable

combicable

quides

7.5 mm

30 - 60 m

prepared

(optional) -10 - 45 °C -10 - 60 °C Controlbox on reel

dimensions 170x120x55 mm housing aluminium light control electronic power in (mains) 230V AC ground conn. **BNC** video out meter counter on included

screen

0 - 45 °C temperature (usage) temperature (storage) 0 - 50 °C weight approx. 850 gr

Display on reel

dimensions 182x136x61 mm aluminium anodized housing 5,6" TFT LCD monitor monitor viewing angle mechanical adiustable SD-USB + recording photo/video (optional) PAI video in meter counter on screen adjustable sun cap 0 - 45 °C temperature (usage)

temperature (storage) 0 - 50 °C approx. 1 kg

Inspector® systems are a Camtronics BV product. Customerspecific modifications are therefore possible!

weight

Inspector® development philosophy Inspector® systems are developed to reflect the end user's requirements.

During development, continuous improvement of ease of use and functionality is aimed at. In this, productivity of use is key. Durability is essential and is also tested in our test centre. The necessary wear

components are easily replaceable by you or by our service centre.

Service

A camera system is used in severe circumstances. Service and maintenance is thus essential. Our own service centre in Son (near Eindhoven, the Netherlands) can assist you in this. Repair time is thus minimal and you are informed in advance about the costs. If desired, loan/ hire systems are available.


Camtronics BV Ekkersrijt 3209 5692 CG - Son The Netherlands

Tel: +31(0)499-494590 Fax: +31(0)499-494591 e-mail: info@camtronics.nl











www.camtronics.nl